



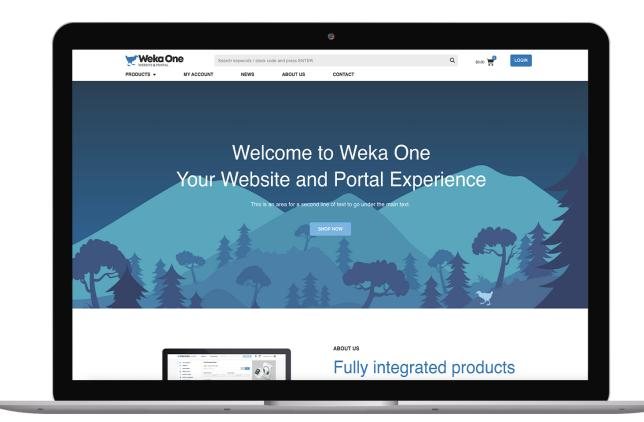




## **Contents.**

Overview	<b>PG 4</b>
Products	<b>PG 4</b>
Customers	<b>PG</b> 16
Checkout	<b>PG 20</b>
Orders	<b>PG 25</b>
Invoices	<b>PG 28</b>
Quotes	<b>PG 30</b>
Website	<b>PG 31</b>
Pricing	<b>PG 34</b>
How to book a demo	<b>PG 37</b>





# Weka One. For B2B + B2C + B2D

The Weka One platform is for companies who want a front-facing website, B2B capabilities and extensive integration with MYOB Acumatica.

## **Overview.**

We have built our technology on proven eCommerce systems WordPress and WooCommerce. Our eCommerce customisations are designed with MYOB Acumatica in mind.

A Weka Online client will choose Weka One over Weka B2B when there is a need to publicly display products online or if the client sells directly to the public. The Weka One administrator can turn guest ordering and product price display on and off.

We have built our Weka One templates using the plugin Elementor which allows the end user to drag and drop elements onto the web page without coding knowledge.

The customer account section includes all the features outlined in Weka B2B.

### **Products.**

#### Stock Items to Simple Products 🥥

Now you can manage your website products from one source of truth, MYOB Acumatica. We have built our integration to work with MYOB Advance Stock Item fields.

Once you have finished editing and saved a stock item in MYOB Acumatica, a push notification will send the product data from MYOB Acumatica to Weka One.





#### **Integrated Fields:**

MYOB Acumatica	Weka One
Description	Title
MSRP	Price
Default Price	Price/On Sale Price
Description Tab	Full Description
Item Sales Categories	Product Categories
Attributes	Attributes
Related Items: Cross Sell & Upsell Data	Cross Sell & Upsell Data
First Image	Featured Image
Additional Images	Gallery Images

#### Non-Stock Items to Simple Products 🥥

The Weka connector sends Non-Stock items to Weka One as simple products. However, Non-Stock items are not tracked for stock available, meaning there are no limits to the number the customer can order.

Once you have finished editing and saved a non-stock item in MYOB Acumatica, a push notification will send the product data from MYOB Acumatica to Weka One.



#### **Integrated Fields:**

MYOB Acumatica	Weka One
Description	Title
MSRP	Price
Default Price	Price/On Sale Price
Description Tab	Full Description
Item Sales Categories	Product Categories
Attributes	Attributes
Related Items: Cross Sell & Upsell Data	Cross Sell & Upsell Data
First Image	Featured Image
Additional Images	Gallery Images



#### Template Items | Matrix Items | Variable Products ©

MYOB Acumatica Template Items are called variable products in Weka One. Variable Product template items can allow for several options by including a matrix of stock items; each stock item being one variation of the variable product. An example of a variable product is a t-shirt available in colours blue, orange, and red and in sizes S, M, and L.

Once you have finished editing and saved a template item in MYOB Acumatica, a push notification will send the product data from MYOB Acumatica to Weka One.

#### **Template Items Integrated Fields:**

MYOB Acumatica	Weka One
Description	Title
MSRP	Price
Default Price	Price/On Sale Price
Description Tab	Full Description
Item Sales Categories	Product Categories
Attributes	Attributes
Related Items: Cross Sell & Upsell Data	Cross Sell & Upsell Data
First Image	Featured Image
Additional Images	Gallery Images

#### **Matrix Item Integrated Fields:**

MYOB Acumatica	Weka One
Description	Description
MSRP	Price
Default Price	Price/On Sale Price
Attributes	Attributes
Related Items: Cross Sell & Upsell Data	Cross Sell & Upsell Data
Image	Image

#### Kit Item to Simple Products 🥥

In MYOB Acumatica, a kit is a non-stock item with a list of stock components. Each stock component is a stock item.

The Weka One platform treats kit items as simple products with all the same fields as the stock item. When a customer orders the kit, we include the non-stock Inventory ID as an order line item. MYOB Acumatica will then process the non-stock item like other simple products.

#### **Integrated Fields:**

MYOB Acumatica	Weka One
Description	Title
MSRP	Price
Default Price	Price/On Sale Price
Description Tab	Full Description



Item Sales Categories	Product Categories
Attributes	Attributes
Related Items: Cross Sell & Upsell Data	Cross Sell & Upsell Data
First Image	Featured Image
Additional Images	Gallery Images

#### Hide Public Product Pricing 🥥

Weka One is customisable and can work for companies that offer B2B, B2C, and B2D. Easily switch off product pricing if you only transact with trade customers and not the public.

#### Live Inventory 📀

The Weka MYOB Acumatica push notification sends information on any changes in stock inventory directly to the Weka One platform, allowing you to quickly and easily update your stock feed.

MYOB Acumatica offers three types of inventory calculations: available, available for shipping, and available for issue. The Weka One platform can work with all three available stock options based on your inventory preference.

#### Filtering 📀

The Weka One platform will scan and list all attribute options along the left panel, allowing customers to filter products based on product attributes. Customers then select an attribute option to show a list with only the required type of product.

#### Search 📀

The Weka One platform offers an evolving search function, making it easier for customers to find the right product.

The customer can search by the MYOB Acumatica Inventory ID, title, or full description. The search will prioritise exact matches over partial matches and show a list of both. Weka Online is constantly enhancing its product searching techniques to improve search results.

#### Product Documents 🥥

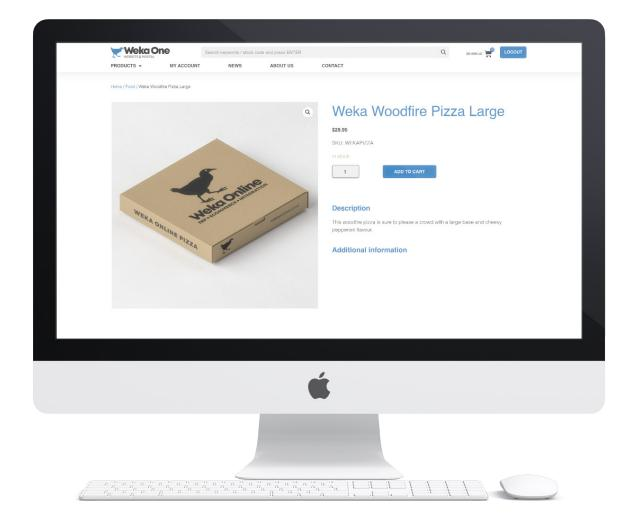
You have the option of displaying product documents on the product details page. Product files include safety datasheets, technical datasheets, specifications, and brochures.

The Weka connector retrieves stock item files from MYOB Acumatica and uploads them against the product within the Weka One platform.

During the discovery phase, a Weka consultant will discuss naming your files in MYOB Acumatica so that Weka One can identify the document type.







#### Sales Prices 📀

Sales prices mean you can offer a unique pricing set for a customer or a group of customers. In MYOB Acumatica customers are grouped by their customer price class, giving you the freedom to offer customer tier pricing.

The Weka One will calculate the customer price based on the pricing available to the logged-in user. The pricing formula is based on the default price or base price, the customer price class, and the customer-specific price. The calculated price will override the default price available to customers who do not have an assigned pricing structure.

**Example:** Andy has a price class of gold. For the product Weka Hoodie, gold is \$60, whereas the default price is \$90. When Andy views the hoodie on the Weka One platform, he will see the price of \$60. The \$60 value will be carried through to the sales order.

#### Sales Price Quantity Breaks 🥥

Offer your customers a better price in bulk by applying quantity breaks to your sales prices. For example, a price class of gold might have a value of \$60 for quantities 0-49 and \$55 for 55+.

#### Sales Discounts 🥥

Sales discounts let you offer a discount to a customer or group of customers for a product or group of products. In MYOB Acumatica, customers are grouped by their customer price class. Customer price classes give you the freedom to offer your customer tier pricing. MYOB Acumatica groups items by item classes; the Weka sales discount function can work with both items and item classes.

Weka One will calculate the customer price based on the sales discounts available to the logged-in user. The formula is based on the default price or base price, the customer price class, and the customer-specific price,



including the discounts available to the customer. The calculated price will override the default price available to customers who do not have an assigned sales discount structure.

**Example:** Marie has a price class of silver. The Weka Hoodie has an item class of TOPS. The item class TOPS has a sales discount of 40% for the price class silver. The end price shown to Marie is the default price discounted by 40%.

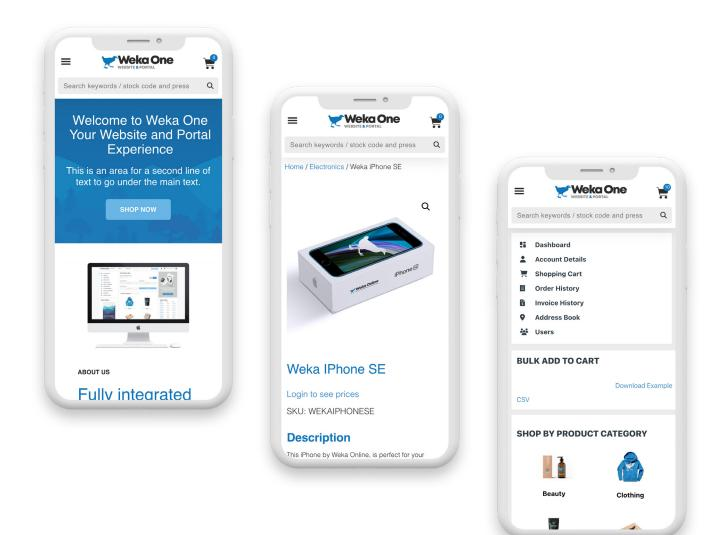
#### Customer Specific Products 🥥

Customer-specific product means certain products you have identified as a "Customer Order" or "Special Order Items". Such items have no ready market other than a specific customer.

A customer-specific product is only available to customers with the correct attribute assigned to their account to view and purchase.

Customer-specific products are suitable for organisations that distribute branded-specific products to their customers, for example, supplying bathroom consumables to hotels with the hotel's branding.

MYOB Acumatica uses customer attributes to assign the item sales category to the customer account.



#### Multi Stock Locations 🥥

You can display stock available in multiple locations on the product display page and in the matrix grid. Each stock location can also determine if the customer can click and collect from the corresponding site.

The Weka connector will align a Weka One stock location with a MYOB Acumatica warehouse. Adding a new warehouse in MYOB Acumatica will create a new stock location in Weka One.



#### **Product Matrix Ordering**

The Weka One platform offers customers two ways of viewing products within a category: a gallery view and a product matrix view. The customer can easily toggle between the two views.

The product matrix view allows customers to order multiple products on one page. It displays the standard price, the customer price, and the available stock. The customer fills in the quantity input box on each line and clicks the add all to cart button.

#### Ordering in Pack Quantities 🥥

Setting pack quantities against a product allows you to sell in incremental values for bulk ordering.

In the discovery phase, we will work with your MYOB Acumatica partner to create a stock item attribute containing the step value. The step value will determine the quantity box increments for the product.

#### Minimum Order Quantity 🥥

Setting a MOQ (Minimum order quantity) value against the product means you can specify the order amount as a requirement.

In the discovery phase, we will work with your MYOB Acumatica partner to create a stock item attribute containing the MOQ value. The MOQ value will determine the minimum quantity of product a customer can order.

#### Favourites 📀

Customers can tag a product as a favourite item, sending it to their wishlist. Customers can easily add a single or all favourite products to their cart through the Favourite matrix item view.

#### Up-Sell / Cross-Sell 🥥

Related items contain two types of products now available through the Weka One platform: UpSell and Cross Sell.

**Up-sells:** These are products that you recommend purchasing instead of the currently viewed product. They are typically more profitable, better quality, or more expensive products. Up-sell products are displayed on the single product page underneath the product's description.

**Cross Sell:** You will find a list of cross-selling products below the cart on the checkout page. They are typically complementary items. For example, if you are selling a laptop, cross sells might be a protective case or a special adapter. Or if you're selling a Weka t-shirt, they could be a Weka hoodie and socks.

# **Customers.**

#### Customer Two-Way Integration 🥥

The Weka One platform can work with customers and contacts based on your preferences. We recommend creating an attribute against the customer or contact labelled "Allow Weka One". The attribute information



syncs on whether the customer or contact can become a Weka One customer.

Customer and contact details updated in MYOB Acumatica will flow through to the Weka One platform, and vice versa when a customer updates their details.

When a customer updates their address under address management, the Weka One platform will update the corresponding address in MYOB Acumatica.

#### Address Management 🥥

Customers can manage multiple shipping addresses in the Weka One platform, creating a new address using Google Maps to look up and confirm the location.

The customer can edit existing addresses and also remove unused addresses. The customer can label each address to organise the list of locations efficiently.

#### Multiple Delivery Addresses 🥥

The Weka One checkout includes a select box above the shipping address that contains a list of shipping locations. When the customer selects a shipping location, the checkout shipping address changes to match the new shipping location.

#### Team Management 📀

The Team Management section lists contacts under the customer from MYOB Acumatica. Team Management will only show contacts allowed by Weka One, determined by an attribute.

A Weka One user can update existing contacts and add new users to the customer account. The connector will send new user data to MYOB Acumatica, creating a customer contact. The user can also remove contacts from the Weka One platform.

#### Team Role Manager 📀

The Weka One platform has a built-in role manager, restricting certain user types from accessing parts of the platform. Users can have different access levels to the Weka One platform, with some able to manage invoices, teams, and addresses, and other users only able to create sales orders.


During the discovery phase, we can discuss the access levels required in your Weka One platform.

#### Payment Terms 📀

A payment term dictates the payment methods available to the customer on the Weka One platform. Customers on account must settle their balance based on payment terms, with the additional option of paying by credit card. A COD customer will only have the option of paying at the time of purchase via bank deposit or credit card.







Weka One will retrieve the customer payment terms from MYOB Acumatica as part of your customer two-way integration. In the discovery phase, a Weka consultant will help map payment terms to payment methods.

#### Credit Hold 🥥

You can set a customer's account status to credit hold. When a credit hold customer signs into Weka One, they will see an onscreen notification informing them to contact accounts about their account.

The customer can still place an order but it will be prevented from finalising. You will then receive an email notification about the new order. The message will inform you of the customer credit hold, and you will need to take the credit hold off before you can send the order to MYOB Acumatica.

Prohibiting the sales order from processing in MYOB Acumatica prevents you from sending out goods to customers who have not paid their bills.

#### MailChimp Integration 🥥

Mailchimp for WooCommerce is a WordPress plugin that lets you add your WooCommerce customers and their order information to your Mailchimp audience. Use WooCommerce data to track sales, create targeted e-commerce automation, generate personalised product recommendations, send abandoned cart emails, and more.

#### Klaviyo Integration 🥥

Klaviyo pulls real-time data from your WooCommerce store and tech stack, which you can then use to send highly personalised, retention-building emails and SMS.

# Checkout.

#### Fast Checkout

The Weka One checkout experience has been designed to maximise ease of use and checkout speed. The Weka One platform instantly retrieves billing and shipping information from MYOB Acumatica. To complete checkout, customers simply agree to the terms and click on place order.



#### **Guest Checkout Switch**

Easily switch guest checkout on or off, depending on the type of customers with whom you transact. If you only sell to customers with an existing trade account, the website can act as a B2B purchase-only eCommerce shop.

#### Fast Order Process 📀

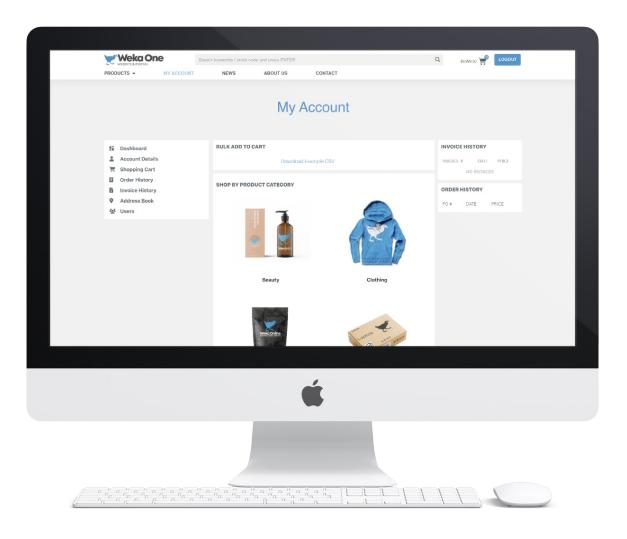
The Weka One platform uses WooCommerce webhooks to send sales orders directly to MYOB Acumatica. The webhook is activated when the customer places their order, giving you rapid access to the order information in MYOB Acumatica.

As the sales order is processed and filled, MYOB Acumatica updates the Weka One platform with status updates through push notifications.

#### Payment Options 🥥

With Weka One you can access all the payment methods built for WooCommerce. These include plugins for all New Zealand and Australian banks, Stripe, PayPal, eWay, and AfterPay, and many more payment options.

In the discovery phase, we will explore the payment methods you want to offer your customer and research their feasibility. In addition to the WooCommerce payment methods, Weka has built its own On Account payment method connected to MYOB Acumatica.



#### Shipping Methods 🥥

WooCommerce allows you to create custom shipping methods. In the discovery phase, we will explore the shipping methods you require and research the feasibility of each shipping option requested.

#### Shipping Integration 🥥

WooCommerce offers many different shipping integrations. In the discovery phase, we will explore the shipping integrations you require and research the feasibility of each method requested.



#### Click and Collect 🥥

Click and collect is a fully integrated feature of Weka One. You can assign a MYOB Acumatica warehouse location to each Weka One click-and-collect location. Weka One can also set a ShipVia value on the sales order for every click-and-collect site.

#### CSV Cart / Order Export 🥥

Customers can export their existing cart or a past sales order into an importable CSV file. After exporting a CSV file, they can edit the current values in the cart on the CSV file and upload it again to readily create a new sales order.

#### CSV Cart Import 🥥

The Weka One cart import feature allows customers to edit mass products in a CSV file and upload the file back into the cart. The uploaded file will override the quantity values in the cart.

#### Notify When Back In-Stock 🥥

The product details page includes a "notify when back in-stock" action. Clicking the button saves the customer's details in the back-in-stock database. When MYOB Acumatica pushes the stock back into the website, the customer will receive a back-in-stock email notification from the website.

#### Promotional Codes 🥥

The Weka One platform takes advantage of WooCommerce's robust coupon code management system. You can create coupons based on a fixed cart discount, product discount, or cart percentage.

The coupon management system has extensive functionality, including free shipping activation, minimum spend, expiry date, and user restrictions.

#### **Draft Orders**

Customers who manage multiple orders on the go can do this on the Weka One platform. At checkout, the customer can either process the cart or save the order as a draft.

The draft orders section lists all the available active draft orders. Users can edit a draft order to update the cart with changes.

#### Gift Cards 🥥

Customers can use a gift card to either partially or fully pay for a sales order. In MYOB Acumatica, the platform assigns the gift card to a non-stock item. When the Weka connector sends the order line item data to MYOB Acumatica, the gift card will show as the nominated non-stock item. Your MYOB Acumatica partner can create a report to track and ascertain the performance of gift cards.



#### Multi-Currency 📀

The power of eCommerce means borders no longer dictate your business. Global customers can purchase your products in their local currency on one e-commerce platform.

The Weka sales order integration sends the monetary value to MYOB Acumatica in the customer's currency.

# Orders.

#### Order History 📀

The order history lists all the orders created by the customer and their respective contacts. The Weka One platform displays the MYOB Acumatica Order ID for easy administrative handling using one order ID, not two.

The Weka integration monitors sales orders in MYOB Acumatica for updates in order status and will update the respective order under the order history.

The order details page outlines the status, billing and shipping details, and order summary information.

#### Order Tracking 📀

The Weka connector actively monitors shipments through the MYOB Acumatica push notification system. The connector retrieves the courier provider, tracking link, and tracking number from the shipment package.

The sales order details page shows the tracking information with a link to the shipping details provided by the courier.

#### Freight Integration (Starshipit) 📀

The Weka One platform integrates with the courier provider Starshipit. The Starshipit integration retrieves the shipping price at the checkout stage and will send the sales order to Starshipit for shipment processing.

If you require integration between MYOB Acumatica and Starshipit, we have this available at a separate cost.

#### Order Templates 📀

Order templates offer your customers a way to add a collection of products to the cart. An example of an order template is a summer range or clearance collection.

The Weka One platform lists the order templates under a page with a custom label, Range or Collection. The customer downloads a collection, fills the quantity box, and can import the CSV file into the cart.


#### Partial Shipping 🥥

It is not uncommon to partially ship a sales order on a line-by-line basis as you receive stock from suppliers. Weka Online integrates with MYOB Acumatica to show the customer an ongoing update on the items sent from the warehouse.

The Weka connector will retrieve the quantity shipped and the status of the order line item. Weka One will display the data under the sales order history and update the sales order status to partially shipped.







#### Order Approval 🥥

Using a contact attribute, you can assign MYOB Acumatica contacts to different access levels. An access level determines whether a user can order without approval, requires approval, or can approve orders.

If the user requires order approval, the order will sit in a list of pending orders. Each customer contact with approval order capability then receives an email notification about the pending order with a link. The customer contact clicks on the link and sees a button to approve the order. Clicking the button sends the order to MYOB Acumatica. Customer contacts with approval order capability can access a new section called Orders to Approve. The Orders to Approve page lists pending orders, with a quick action button next to each order.

#### Order Return Management 🧇

Weka One customers have the option of requesting either a total or partial return on a sales order. The customer specifies the products in the return request, which sends an action to the Weka One administrator.

The administrator has the option of accepting or rejecting the return. If the administrator agrees with the return, the Weka connector will create a sales order-type credit memo in MYOB Acumatica.

#### Mandrill Transaction Emails 🥥

Transactional emails are one-to-one messages triggered by user actions, such as requesting a password or placing an order. They are touchpoints between you and your customers, we have made it easier to make the most of them. All emails sent through Weka One use Mandrill as its transactional email provider, increasing the likelihood of your customers receiving their email.

# Invoices.

#### Invoice Statement 🥥

The Weka One platform lets your customers view their invoice statements online. Customers can view the details of both open and closed invoices





Customers can filter and sort the invoice summary by all summary fields available. The Weka One platform aligns the invoice ID/num with the same ID in MYOB Acumatica. If a customer enquires about an invoice, you can quickly look up the invoice in MYOB Acumatica.

Each invoice listed in the invoice summary links to an invoice details page. In the invoice details screen, you can view all invoice line items and the summary information extracted from MYOB Acumatica.

#### Invoice PDF Download 🥥

Customers can download a copy of an invoice as a PDF from the invoice details screen. The Weka integrator extracts the file from MYOB Acumatica as part of the invoice integration process.

Please note, that for invoice PDF download to work, you must ask your MYOB Acumatica partner to set up saving a copy of the PDF printout as a file against the invoice.

#### Invoice Payment 🥥

Invoice payment gives your customers the ability to pay their invoice balance or a single invoice online. The Weka One platform includes an invoice payment platform built to work with the various payment methods offered by WooCommerce.

Once you have reconciled payments in MYOB Acumatica, the Weka connector pushes updates back into Weka One, updating the balances of each paid invoice.

🛔 Account Details	
Source Source Source Brow   Account Details Source Brow	
Sashboard No order has been made yet. Brow   Account Details Brow	
Account Details	
Account Details	
🛔 Account Details	se products
Shopping Cart Order History MONTHLY ORDERS (Matthew Jones)	
Aug 2021 - Aug 2022	
Address Book Sers	
Sers as	
0	
45	
	23 Aug - 23
LATEST ORDERS (Matthew Jones)	
Show 25 V	Search:
entries ORDER # ORDER DESCRIPTION ORDER DATE STATUS PO # TOTAL	ACTION
No data available in table	
Showing 0 to 0 of 0 omiss Pr	evious Next

-

# Quotes.

#### Quote Management 🥥

When a customer makes a Weka One quote, the Weka integrator sends the data to MYOB Acumatica in the form of an opportunity. The Weka integrator will update the opportunity as the customer adds items to the quote.

Customers can accept or reject the quote on the Weka One platform. An accepted quote now becomes part of the cart and the customer can process the cart into a sales order. A rejected quote will email the MYOB Acumatica nominated sales representative a rejection notification.





# Website.

#### Elementor Built eCommerce Website 🥥

Elementor is the leading app for building professional websites using a WordPress template builder platform for professionals on WordPress. It enables easy editing of a website in a live view with a powerful drag-anddrop editor. Elementor contains an array of standard and eCommerce website elements.

The entire Weka One platform is built using Elementor, including the header, footer, and body. No prior knowledge of coding is needed to edit any of the template sections.

#### **Gravity Form Builder Included Isolated**

The most powerful solution for building custom forms and flows to connect with users and expand your reach.

Quickly design and build WordPress forms using the intuitive visual form editor. Select fields, configure options, and easily embed forms on your site.

#### SEO Tools to optimise the website 🥥

SmartCrawl's suite of pro SEO tools makes optimising your sites and ranking high on Google easier than ever. With SmartCrawl's automated SEO scanning, detailed audits/reports, and one-click recommendations, you'll be on the fast track to optimising your sites for search and ranking higher.

#### Optimise Site Speed with Hummingbird 📀

Hummingbird Pro is the ideal performance plugin for all users - whether you're looking for simple, one-click solutions or to fine-tune your site's performance down to the last CSS file.

#### Unlimited image optimisation 📀

Find out why Smush Pro is WordPress's most popular and powerful image optimisation plugin, with over one million active installs.

Benchmarked and tested number one for speed and quality, Smush Pro will optimise, resize, and compress images for faster loading web pages.

#### Website Design XD (2 Revisions) 📀

The Weka Online design team will create a website concept in Adobe XD. The design will include a header, footer, and home page. Adobe XD is an online, shareable design file you can easily view online and leave comments.

The design cost includes three rounds of design and two revisions.

#### Header Development 🧿

The Weka Development team will implement the header based on the Adobe XD Design using the Elementor Framework. Once implemented, we will test the content block on Samsung, iPhone, iPad, Desktop, iMac, and Macbook.



#### Footer Development 🥥

The Weka Development team will implement the footer based on the Adobe XD Design, using the Elementor Framework. Once implemented, we will test the footer on Samsung, iPhone, iPad, Desktop, iMac, and Macbook.

#### Body Style Development 🥥

A Weka Online front-end UI designer will implement the colours, fonts, and styles created in the Adobe XD conceptual design. The design styles will become available in Elementor and override the default web styles.

#### Standard Page Development 🥥

The Weka Online development team will build the pages using the below format.

- SUPPLIERS
- ABOUT US
- SUPPORT
- NEWS
- CONTACT US



# Weka One Pricing.

#### Plans

Plans have an implementation and ongoing monthly cost, and are subject to change without notice.

#### **Essential** \$ 6,500 \$ 450/mth **Essential Plus** \$ 8,500 \$ 8,500 \$ 600/mth

\$600/mth \$600/mth \$11,571.43 \$980/mth

**Plus** \$14,428.57 \$1450/mth **Enterprise** \$21,571.43

2200/mth

#### **Product Features**

Stock Items	~	~	$\checkmark$	~	~
Non Stock Items	<b>~</b>	<b>~</b>	<b>~</b>	~	$\checkmark$
Variable Products   Template Items	$\checkmark$	<b>~</b>		<b>~</b>	$\checkmark$
Kit Item	$\checkmark$	~		$\checkmark$	~
Live Inventory	<b>~</b>	<b>~</b>	$\checkmark$	$\checkmark$	<b>~</b>
Filtering			<b>~</b>	<b>~</b>	$\checkmark$
Search			$\checkmark$	<b>~</b>	~
Product Documents				$\checkmark$	~
Sales Pricing		<b>~</b>	$\checkmark$	$\checkmark$	~
Sales Discounts				<b>~</b>	~
Quantity breaks				$\checkmark$	~
<b>Customer Specific Products</b>				$\checkmark$	~
Multi Stock Locations					~
Product Matrix Ordering			$\checkmark$	$\checkmark$	~
Ordering in Pack Quantities				$\checkmark$	~
Minimum order Quantity				$\checkmark$	~
Favourites			$\checkmark$	$\checkmark$	~
UpSell/Cross Sell	$\checkmark$	$\checkmark$	<b>~</b>	<b>~</b>	~
Unit of Measure				~	~
Serialised Inventory					$\checkmark$

WEKA B2B   PRICING		<b>/ob</b> Acumati			
<b>Customer Features</b>	Essential	Essential Plus	Standard	Plus	Enterprise
Two Way Integration	$\checkmark$	~	$\checkmark$	<b>~</b>	$\checkmark$
Payment Terms			$\checkmark$	<b>~</b>	<b>~</b>
Address Management			$\checkmark$	<b>~</b>	$\checkmark$
Multiple Delivery Addresses per customer			$\checkmark$	<b>~</b>	<b>~</b>
Team Management			$\checkmark$	<b>~</b>	$\checkmark$
Team Role Manager				<b>~</b>	$\checkmark$
Credit Limit Hold				$\checkmark$	$\checkmark$
MailChimp Integration			$\checkmark$	<b>~</b>	<b>~</b>
Klaviyo Integration			$\checkmark$	$\checkmark$	$\checkmark$
Trade Application ERP Integration			$\checkmark$	<b>~</b>	$\checkmark$

#### **Checkout Features**

<b>Check Out ERP Integration</b>	~	<b>~</b>	<b>~</b>	~	~
Fast Order Process			$\checkmark$	$\checkmark$	$\checkmark$
Fast Checkout			$\checkmark$	$\checkmark$	$\checkmark$
Payment Options			$\checkmark$	$\checkmark$	$\checkmark$
Shipping Methods			$\checkmark$	$\checkmark$	$\checkmark$
Shipping Integration			$\checkmark$	$\checkmark$	$\checkmark$
Click and Collect			$\checkmark$	$\checkmark$	$\checkmark$
CSV Cart Export				$\checkmark$	$\checkmark$
CSV Cart Import				$\checkmark$	$\checkmark$
Notify when back in stock				<b>~</b>	$\checkmark$
Promotional Codes				<b>~</b>	$\checkmark$
Draft Orders				$\checkmark$	<b>V</b>
Gift Cards			$\checkmark$	$\checkmark$	$\checkmark$
Loyalty Program					$\checkmark$
Multi Currencies					$\checkmark$

# Order FeaturesID<br/>ID<br/>ID<br/>ID<br/>ID<br/>ID<br/>ID<br/>ID<br/>ID<br/>ID<br/>ID<br/>ID<br/>ID<br/>ID<br/>ID<br/>ID<br/>ID<br/>ID<br/>ID<br/>ID<br/>ID<br/>ID<br/>ID<br/>ID<br/>ID<br/>ID<br/>ID<br/>ID<br/>ID<br/>ID<br/>ID<br/>ID<br/>ID<br/>ID<br/>ID<br/>ID<br/>ID<br/>ID<br/>ID<br/>ID<br/>ID<br/>ID<br/>ID<br/>ID<br/>ID<br/>ID<br/>ID<br/>ID<br/>ID<br/>ID<br/>ID<br/>ID<br/>ID<br/>ID<br/>ID<br/>ID<br/>ID<br/>ID<br/>ID<br/>ID<br/>ID<br/>ID<br/>ID<br/>ID<br/>ID<br/>ID<br/>ID<br/>ID<br/>ID<br/>ID<br/>ID<br/>ID<br/>ID<br/>ID<br/>ID<br/>ID<br/>ID<br/>ID<br/>ID<br/>ID<br/>ID<br/>ID<br/>ID<br/>ID<br/>ID<br/>ID<br/>ID<br/>ID<br/>ID<br/>ID<br/>ID<br/>ID<br/>ID<br/>ID<br/>ID<br/>ID<br/>ID<br/>ID<br/>ID<br/>ID<br/>ID<br/>ID<br/>ID<br/>ID<br/>ID<br/>ID<br/>ID<br/>ID<br/>ID<br/>ID<br/>ID<br/>ID<br/>ID<br/>ID<br/>ID<br/>ID<br/>ID<br/>ID<br/>ID<br/>ID<br/>ID<br/>ID<br/>ID<br/>ID<br/>ID<br/>ID<br/>ID<br/>ID<br/>ID<br/>ID<br/>ID<br/>ID<br/>ID<br/>ID<br/>ID<br/>ID<br/>ID<br/>ID<br/>ID<br/>ID<br/>ID<br/>ID<br/>ID<br/>ID<br/>ID<br/>ID<br/>ID<br/>ID<br/>ID<br/>ID<br/>ID<br/>ID<br/>ID<br/>ID<br/>ID<br/>ID<br/>ID<br/>ID<br/>ID<br/>ID<br/>ID<br/>ID<br/>ID<br/>ID<br/>ID<br/>ID<br/>ID<br/>ID<br/>ID<br/>ID<br/>ID<br/>ID<br/>ID<br/>ID<br/>ID<br/>ID<br/>ID<br/>ID<br/>ID<br/>ID<br/>ID<br/>ID<br/>ID<br/>ID<br/>ID<br/>ID<br/>ID<br/>ID<br/>ID<br/>ID<br/>ID<br/>ID<br/>ID<br/>ID<br/>ID<br/>ID<br/>ID<br/>ID<br/>ID<br/>ID<br/>ID<br/>ID<br/>ID<br/>ID<br/>ID<br/>ID<br/>ID<br/>ID<br/>ID<br/>ID<br/>ID<br/>ID<br/>ID<br/>ID<br/>ID<br/>ID<br/>ID<br/>ID<br/>ID<br/>ID<br/>ID<br/>ID<br/>ID<br/>ID<br/>ID<br/>ID<br/>ID<br/>ID<br/>ID<br/>ID<br/>ID<br/>ID<br/>ID<br/>ID<br/>ID<br/>ID<br/>ID<br/>ID<br/>ID<br/>ID<br/>ID<br/>ID<br/>ID<br/>ID<br/>ID<br/>ID<br/>ID<br/>ID<br/>ID<br/>ID<br/>ID<br/>ID<br/>ID<br/>ID<br/>ID<br/>ID<br/>ID<br/>ID<br/>ID<br/>ID<br/>ID<br/>ID<br/>ID<br/>ID<br/>ID<br/>ID<br/>ID<br/>ID<br/>ID<br/>ID<br/>ID<br/>ID<br/>ID<br/>ID<br/>ID<br/>ID<br/>ID<br/>ID<br/>ID<br/>ID<br/>ID<br/>ID<br/>ID<br/>ID<br/>ID<br/>ID<br/>ID<br

#### **Invoice Features**

Invoice Statement Invoice Download Invoice Payment Invoice Return Management

#### **Quote Features**

Quote Management Quote to Cart Quote Email Approval

#### **Website Features**

Gravity Form Lead ERP Integration Customisable Layout Brand Collateral Security/FireWall Google Login Facebook Login







**Price** 

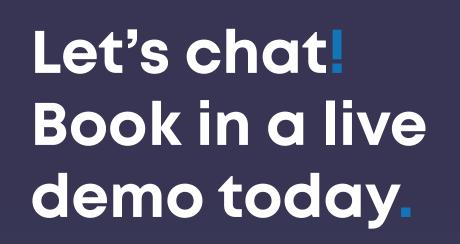
#### **Design and Development**

# Website Design XD (2 Revisions) (excl GST)\$6,750.00Header Development (excl GST)\$3,500.00Footer Development (excl GST)\$3,000.00Body Style Development (excl GST)\$3,750.00Standard Page Development (excl GST)\$9,500.00

# How to book a live demo with us?

Click here to book in a one-on-one engagement live demonstration meeting with us on a day and time that suits you. We are looking forward to hearing from you today!





wekaonline.com